# **Blue-White**

FLEXFLO® Peristaltic Metering Pumps


Industries, Ltd.

Engineering and Technical Data

# A-100N STAR III® TANK

7, 15, 30 GALLON

Heavy Duty 0.30" wall



### **Features:**

- Extra heavy 0.30" thick wall polyethylene with UV inhibitors.
- Ships complete with the A-100N pump model of your choice.
- 3 tank capacities to choose from: 7, 15, and 30 gallons.
- Molded-in threaded inserts and raised shelf for sturdy pump mounting.
- · Lid positions include open, closed and vent.
- All necessary accessories are included.
- · Convenient space saving rectangular shape.
- Raised off the floor for easy wash down.

# **Specifications:**

Material: .....LLDPE

Max. fluid temperature: ......130 $^{\circ}$  F (54 $^{\circ}$  C)

Max. ambient temperature: ...14° to 110° F/ -10° to 43° C Approximate shipping wt: ...(includes A-100NV pump)

> 7 gallon units = 26 lb. (11.8 kg) 15 gallon units = 34 lb. (15.4 kg) 30 gallon units = 40 lb. (18.1 kg)

# Materials of Construction:

Tank system only:

Tank: ......Natural Polyethylene (LLDPE)

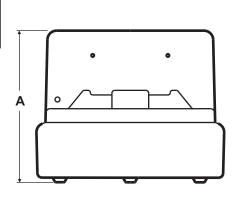
Suction Strainer assembly:

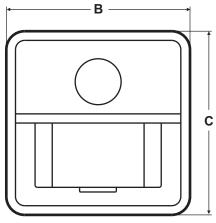
Lid: .....Polypropylene
Lid fasteners: .....Polypropylene



## **Dimensions:**

	DIM 'A'	DIM 'B'	DIM 'C'	TANK SHIP WT.
7 GALLON TANK	20.00 (30)	18.50 (47)	18.50 (47)	14 LB. (6.3 Kg)
15 GALLON TANK	17.25 (44)	20.00 (51)	20.00 (51)	22 LB. (10 Kg)
30 GALLON TANK	27.50 (69)	20.00 (51)	20.00 (51)	28 LB. (12.7 Kg)





DIMENSIONS = INCH (CM)

# **Complete System Model Number Matrix:**

- T15 MODEL A1N Miscellaneous Options (not required)

Maximum Motor RPM		
<b>0</b> = 14 RPM	1	
1 = 30 RPM		
2 = 45 RPM		
3 = 60 RPM		
Power Supply		
<b>0</b> = 115V60Hz		
1 = 220V50Hz		
<b>2</b> = 230V60Hz		
8 = 240V50Hz		

### **Output Control**

- C = Analog timer, 5 sec. Cycle 100% duty
- A = Analog timer, 60 sec. Cycle 100% duty
- S = Analog timer, 60 sec. Cycle 10% duty
- V = Digital speed control with external input
- **F** = Analog speed control
- **E** = Digital batch timer with external input
- Z = Proportional feed system JBox/Cord
- X = No output control fixed feed rate

# **Pump Tube Size and Material**

**Tubing Connection Type** T = Compression tube nuts Q = Push-on quick connect

5 = A-014HDK-6A injector PVDF **T7** = 7 gallon chemical tank system T15 = 15 gallon chemical tank system T30 = 30 gallon chemical tank system

1 = TI40-6V injector replaces A-014HD-6A 2 = C-340V footvalve replaces C-342-6 strainer

- 1 = 1/4" OD Tygothane **2** = 3/8" OD Tygothane
- **3** = 7/16" OD Tygothane
- 4 = 1/4" OD Norprene
- **5** = 5/16" OD Viton
- 6 = 3/8" OD Norprene
- **7** = 7/16" OD Norprene

# **Tank Only Model Number:**

STAR3-7 = 7 gallon tank only STAR3-15 = 15 gallon tank only STAR3-30 = 30 gallon tank only

